# Letter Boxes

# LETTER BOXES USPS " PRIMITE

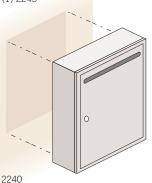
Made of sheet and extruded aluminum, Salsbury letter boxes are available in a standard size (#2240 and #2245) and a slim size (#2260 and #2265). Both sizes are available as surface mounted or recessed mounted units. Standard and slim letter boxes feature a durable powder coated finish available in five (5) contemporary colors. The doors are constructed of heavy duty 1/4" thick aluminum and are accessed from the front. Custom engraving (#2266) and plexiglass windows (#2273) are available as options upon request. Standard letter boxes are ideal for apartments, condominiums, commercial buildings, offices and many other applications.

# Volume Discount Pricing Available On-Line!

### SAMPLE INSTALLATION

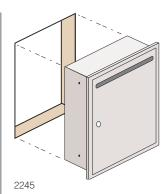
Models displayed:

(1) 2240(1) 2245



### SURFACE MOUNTED

Surface mounted units mount directly to a flat surface and are secured with mounting hardware (not included) through the back panel.



### **RECESSED MOUNTED**

Recessed mounted units fit into a rough opening and are secured with mounting hardware (not included) through the back or side panels. A fully integrated 3/4" flanged collar fits over the rough opening.

Note: Sample installation also applies to #2260 and #2265



# 2240







DESCRIPTION

22401,2 - Surface Mounted Letter Box -Standard

**UNIT SIZE** 15" W x 19" H x 7-1/2" D

Mail slot: 11-1/2" W x 3/4" H

WEIGHT 20 lbs.

DESCRIPTION

**SURFACE MOUNTED** 

22601 - Surface Mounted Letter Box -Slim

**UNIT SIZE** 11" W x 19" H x 3-3/4" D

Mail slot: 7-1/2" W x 3/4" H

WEIGHT 15 lbs.

**DESCRIPTION** 

22451,2 - Recessed Mounted Letter Box -Standard

**UNIT SIZE** 15" W x 19" H x 6-3/4" D

Rough opening: 13-3/4" W x 17-3/4" H x 6-3/4" D Mail slot: 11-1/2" W x 3/4" H

WEIGHT 20 lbs.

**DESCRIPTION** 

22651 - Recessed Mounted Letter Box -Slim

**UNIT SIZE** 11" W x 19" H x 3-1/2" D

Rough opening: 9-1/2" W x 17-3/4" H x 3-1/2" D Mail slot: 7-1/2" W x 3/4" H

WEIGHT 15 lbs.

PRICE

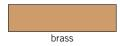
**PRICE** 

**PRICE** 

**PRICE** 

 $^{1}$  Specify











<sup>2</sup> Specify

• For U.S.P.S. access

• For private access (order commercial lock #2246 for #2240 and #2245)

Note: #2260 and #2265 are available in private access only and include commercial lock.



#2240 surface mounted unit in aluminum finish displayed

### MAIL SLOT (STANDARD)

Standard letter boxes feature an 11-1/2" W x 3/4" H mail slot. Slim letter boxes feature a 7-1/2" W x 3/4" H mail slot. Doors are available without slots as an option upon request.

## **CUSTOM SLOT (OPTION - #2249)**

Slot sizes as specified can be customized to meet your requirements.

### CUSTOM ENGRAVING (OPTION - #2266)

Custom engraving (specify regular or black filled) is available as an option upon request. Examples are: OUTGOING MAIL, MAIL, U.S. MAIL, PAYMENTS, LETTERS, KEYS, SUGGESTION BOX, OFFICE, RENT DROP or as specified. \$20.00

# PLEXIGLASS WINDOW (OPTION - #2273)

A 2" W x 10" H plexiglass window is available as an option upon request. This option should not be ordered for units serviced by the U.S.P.S. \$25.00

### COMMERCIAL LOCK (OPTION - #2246)

A private access commercial lock with two (2) keys is available as an option for #2240 and #2245 upon request. \$30.00

### THUMB LATCH (OPTION - #2288)

A non-locking thumb latch is available as an option upon request. \$10.00